





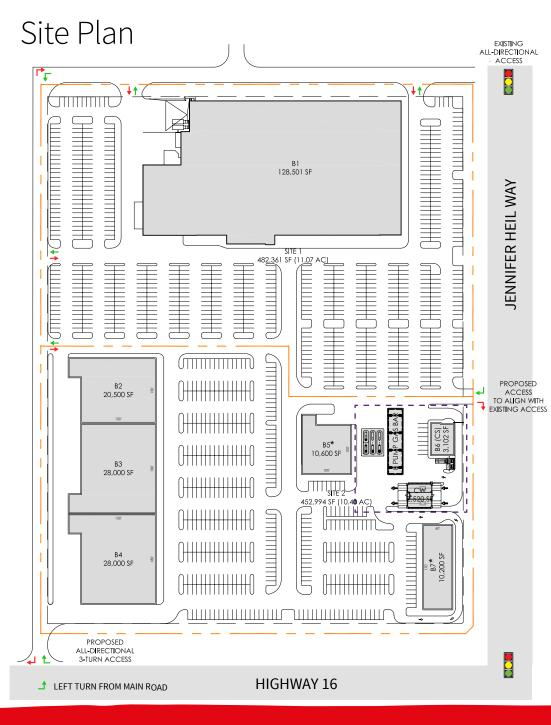
#### **Brodie Henrichsen\***

Senior Vice President +1 604 628 4331 Brodie.Henrichsen@am.jll.com

#### Connor O'Keeffe\*

Senior Sales Associate +1 604 628 4339 Connor.Okeeffe@am.jll.com For Lease





## **Project Highlight**

- The Property has a site area of approximately 21.5 acres with approximately 231,500 Sq. Ft. of leasable area, which will be built in between 2020 and 2022.
- Excellent vista exposure to Highway 16A with convenient main access via a signalized intersection with Jennifer Heil Way.

## Location

- This site is located on the northwest corner of Highway 16A & Jennifer Heil Way, Spruce Grove.
- The city of Spruce Grove is located 11km west of Edmonton, and a part of the Edmonton Capital Region and Parkland County.
- At the edge of Spruce Grove and Stony Plain, this new development will cater to a population of over 60,000 people.

# Phase 1 (Q1 - 2021)

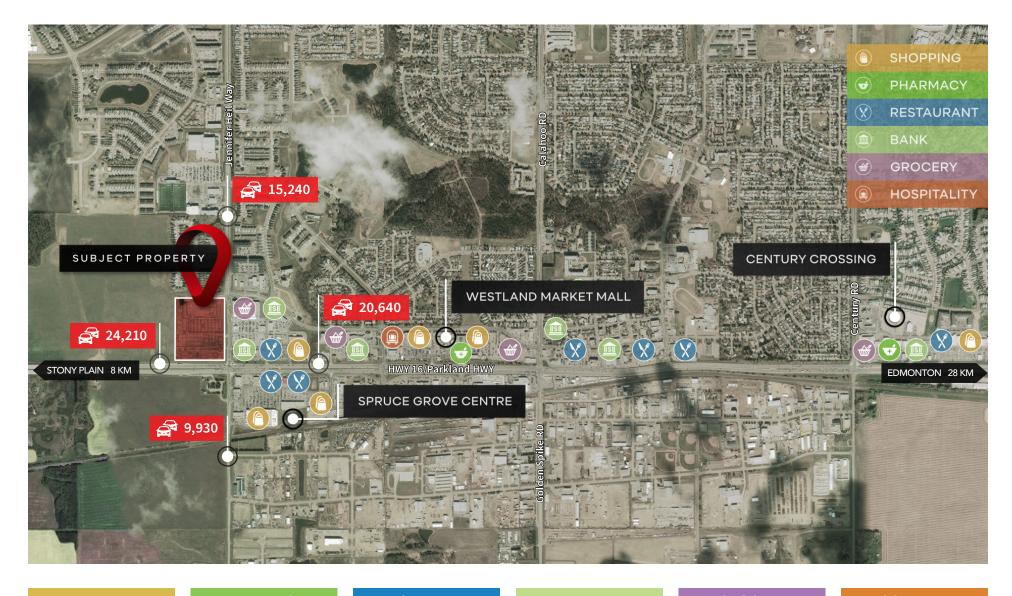
**Potential Unit Sizes** 

## All sizes are in SQ FT

• B1: 128,501 sf		• B5*:	10,600 sf	
• B2·	20,500 sf		3,102 sf	
		CS	2,978 sf	Gas Station Opportunity
• B3:	28,000 sf	CW	2,520 sf	!
• B4:	28,000 sf	• B7*:	12,805 sf	-

Site Plan size, distribution and/or location of CRUs may be subject to change.

\*Demiseable



## **SHOPPING**

Canadian Tire Rona Penningtons Carter's Mark's Ardene

## **PHARMACY**

Shoppers DrugMart

## **RESTAURANT**

The Cheesecake Cafe Subway Swiss Chalet Tim Hortons The Canadian Brewhouse

#### BANK

RBC Royal Bank TD Canada BMO Bank of Montreal CIBC Scotiabank ATB Financial

## **GROCERY**

Walmart Superstore Sobey's Saveway Save on Foods Bulk Barn

## HOSPITALITY

Travelodge by Wyndham

# Demographics



	Primary	Secondary	Greater
Total Population	60,257	36,311	94,799
Growth Rate (2013 - 2018)	18%	7%	14%
Growth Rate (2018 - 2023)	11%	9%	10%
Total Households	23,057	13,373	35,795
Owned Dwellings	77%	88%	81%
Rented Dwellings	23%	9%	18%
Average Household Income	\$ 124,864	\$ 120,719	\$ 123,474
Median Household Income	\$ 107,353	\$ 99,366	\$ 104,804
Education			
No Certificate, Diploma or Degree	20%	23%	21%
High School Diploma	26%	26%	26%
Bachelor's Degree or Higher	11%	11%	11%
Visible Minority Status			
Not a Visible Minority	91.1%	96.6%	93.1%
Filipino	2.2%	0.5%	1.6%
Black	1.5%	0.8%	1.2%
South Asian	1.5%	0.1%	1.0%
Latin American	0.6%	0.1%	0.5%
Population by Age			
0 - 14	20.5%	18.2%	19.7%
15 - 24	11.6%	11.3%	11.5%
25 - 34	16.4%	10.0%	14.0%
35 - 44	15.8%	13.0%	14.8%
45 - 54	12.0%	15.3%	13.2%
55 - 64	11.2%	16.9%	13.3%
65+	12.6%	15.4%	13.5%
Median Age	35.9	43.1	38.1

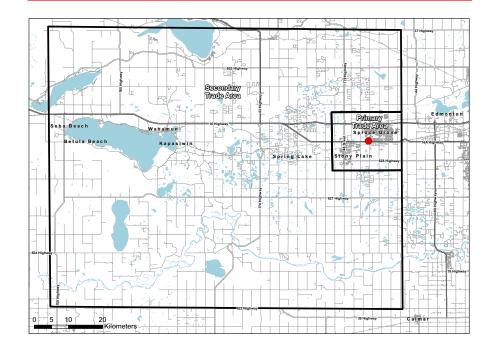
# HWY 16 and Jennifer Heil Way Spruce Grove, AB

#### **Brodie Henrichsen\***

Senior Vice President +1 604 628 4331 Brodie.Henrichsen@am.jll.com

#### Connor O'Keeffe\*

Senior Sales Associate +1 604 628 4339 Connor.Okeeffe@am.jll.com



#### DISCLAIME

Although information has been obtained from sources deemed reliable, neither Owner nor JLL makes any guarantees, warranties or representations, express or implied, as to the completeness or accuracy as to the information contained herein. Any projections, opinions, assumptions or estimates used are for example only. There may be differences between projected and actual results, and those differences may be material. The Property may be withdrawn without notice. Neither Owner nor JLL accepts any liability for any loss or damage suffered by any party resulting from reliance on this information. If the recipient of this information has signed a confidentiality agreement regarding this matter, this information is subject to the terms of that agreement. ©2019. Jones Lang LaSalle IP, Inc. All rights reserved. \*Personal Real Estate Corporation